SPECIFICATIONS

- 3" inlet/outlets Sch. 40. Plain End (No-Hub)
- Max flow rate: 25 GPM
- Liquid capacity: 22 Gallons
- Max grease capacity: 75 lbs. (10.4 Gallons)
 Max solids/sediment capacity: 6.4 Gallons
- Unit weight w/std. covers: 31 lbs.
- 7. Standard bolted, gasketed, gas/water tight composite covers handle 450 lbs. when unit is directly buried and a 2,500 lbs. load when buried in SR16 riser.
- Maximum operating temperature 190°F continuous.
- Seamless molded polyethylene tank.

NOTES

- 1. Listed by IAPMO to ASME grease interceptor standard #A112.14.3 and CSA B481.1.
- Factory installed Built-In Flow control.
- For gravity drainage applications only. Do not use for pressure applications.
- Seamless high density polyethylene tank.
- Riser is also available for burial.
- 6. Cover placement allows full access to tank for proper maintenance.
- Vent not required unless per local code.
- 8. Engineered inlet and outlet diffusers are removable to inspect/clean piping.
- For on-the-floor or buried applications.
- 10. Integral Air Relief / Anti-siphon.
- 11. Three outlet options for easy rough in. Unit shipped with outlet diffuser in outlet "B".

DIFFUSION FLOW TECHNOLOGY

The inlet diffuser splits incoming effluent into two paths that utilize the entire liquid volume of the tank for efficient grease separation. The calibrated openings greatly reduce effluent turbulence. The effluent enters the main chamber without disturbing the existing grease or sediment layers.


The integral air relief/anti-siphon in the top of the outlet diffuser allows pressure stabilization within the unit during operation. The bottom of the outlet diffuser allows only effluent which is free of grease to exit the tank. It can easily be attached to any of the three outlets provided to ease jobsite piping layouts.


ENGINEER SPECIFICATION GUIDE

Schier Great Basin™ grease interceptor model # GB-25 shall be lifetime guaranteed and made in USA of seamless, rotationallymolded High Density Polyethylene. Interceptor shall be furnished for above or below grade installation. Interceptor shall be certified to ASME A112.14.3 (type C) and CSA B481.1, with field adjustable riser system, built-in flow control, built-in test caps and three outlet options. Interceptor flow rate shall be 25 GPM. Interceptor grease capacity shall be 75 lbs. Cover shall provide water/gas-tight seal and have minimum 450 lbs load capacity.

OPTIONS:

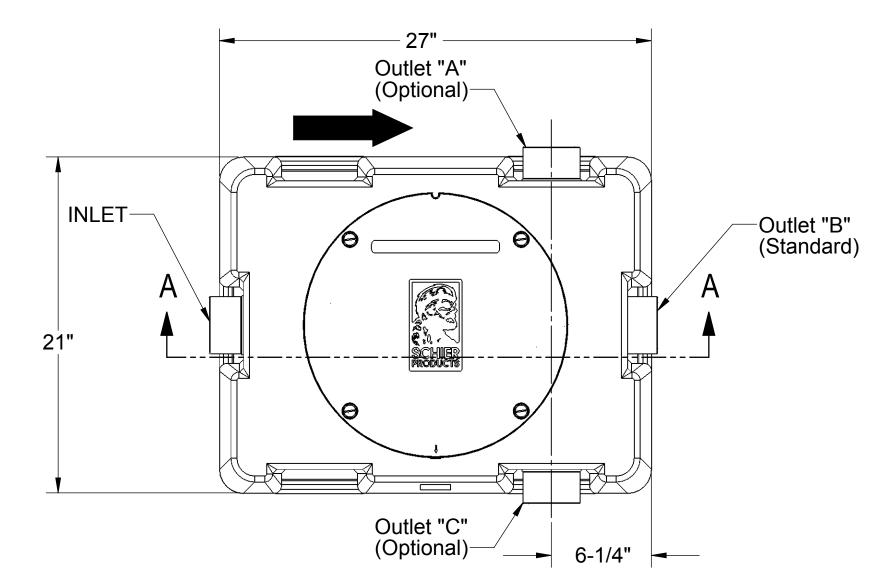
- Teleglide field adjustable risers for extending covers to grade
- Male pipe thread connections
- 2" Plain end pipe or male pipe thread connections
- Clamping collar kit



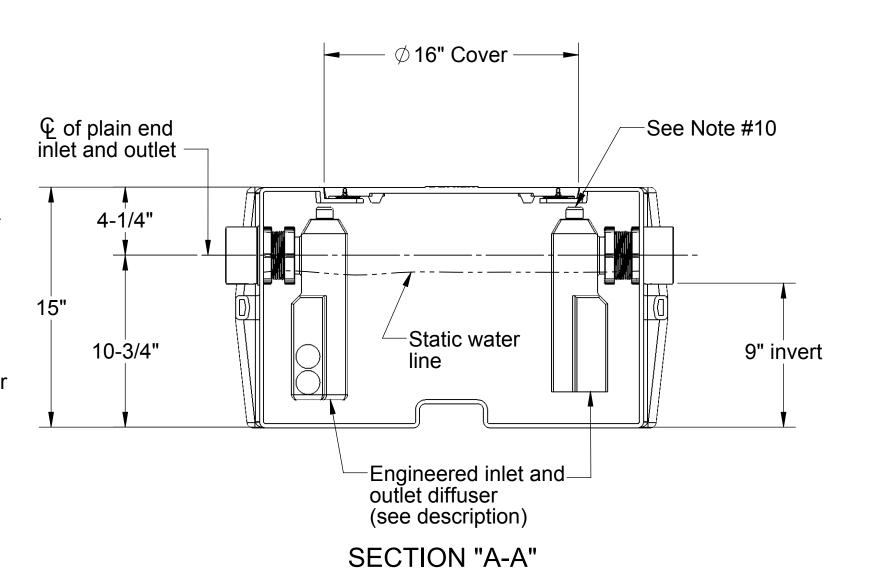


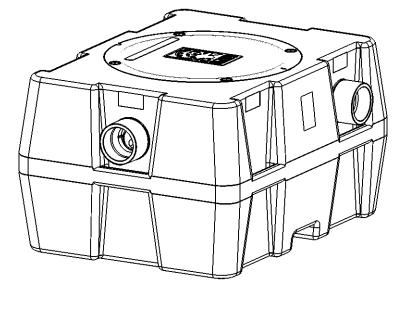
PROPRIETARY AND CONFIDENTIAL

THE INFORMATION CONTAINED IN THIS DRAWING IS THE SOLE PROPERTY OF SCHIER PRODUCTS. ANY REPRODUCTION IN PART OR AS A WHOLE WITHOUT THE WRITTEN PERMISSION OF **SCHIER PRODUCTS** IS

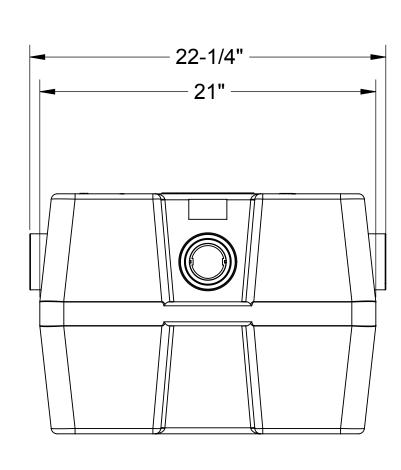








ISOMETRIC VIEW



OUTLET END VIEW

MODEL NUMBER: GB-25

N.EBERT

PART NUMBER: 4015-001-XX

ECO: 1035

DESCRIPTION:

DWG BY:

25 GPM POLYETHYLENE GREASE INTERCEPTOR

|**DATE**:11/25/2013 | **REV**: 1

Made in the U.S.A

SPECIFICATION SHEET

Schier Products 9500 Woodend Road **Edwardsville, KS 66111** Tel: 800-827-7119 Fax: 800-827-9664 www.schierproducts.com

